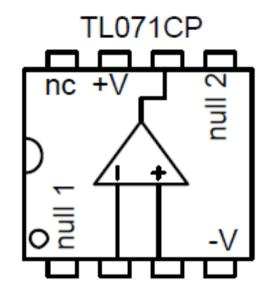
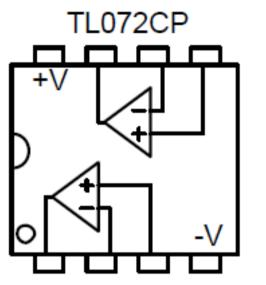
Using TL07X Op Amps in Analog Synthesizers Presented by Ray Wilson of MFOS

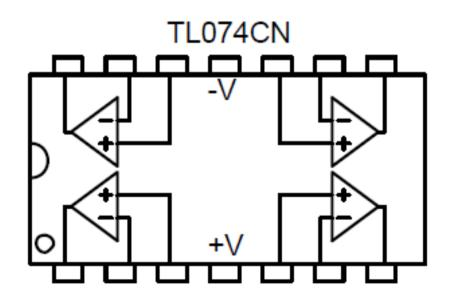
- Basic TL07X Information
- Inverting gain
- Non-inverting gain
- Input/Output Coupling
- AC vs. DC Input Mixer
- Precision Full Wave Rectifier
- Fuzz Tone
- Comparators
- Comparator Hysteresis

- Pulse Width Modulation
- Window Comparator
- Capacitors to the Rescue
- Integrator
- Battery Power
- Active Lowpass, Highpass, and Bandpass Filters
- Online Filter Calculators You Should Know About

Basic TL07X Information







Read the data sheet for full details.

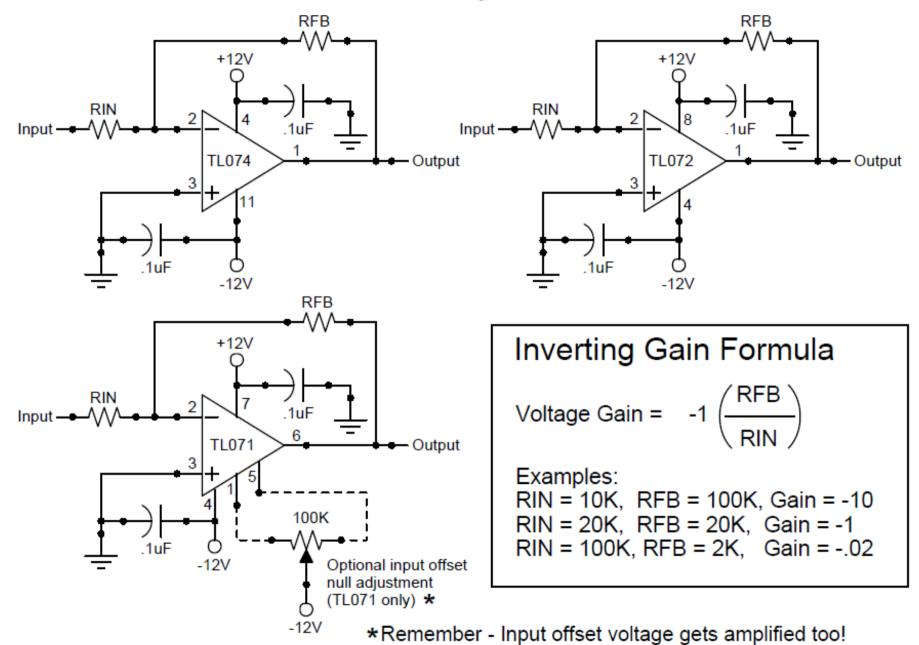
Maximum Supply V: +/-18V Minimum Supply V: +/-3V Maximum Input V: +/-15V Unity GBW = 3MHz. Current per amp \approx 2mA. High input impedance (10¹² ohm)

Output voltage swing with supply +/-9V \approx +/-7V +/-12V \approx +/-10V +/-15V \approx +/-13.5V

Keep output load resistance above 2K for best audio results.

ALWAYS bypass the package with 0.1uF ceramic caps close to the power pins.

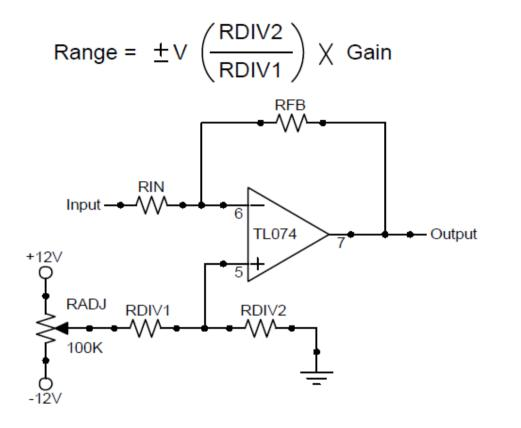
Inverting Gain

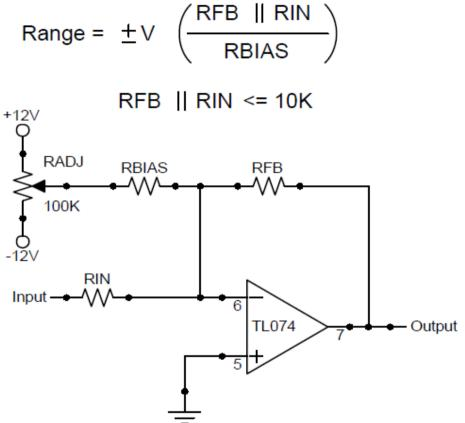


Using TL07X Op Amps in Analog Synthesizers Presented by Ray Wilson of MFOS - Thursday, November 14th 2013 http://www.musicfromouterspace.com

Offset Adjust or Biasing an Inverting Op Amp

For more information see: National Semiconductor LINEAR APPLICATIONS HANDBOOK Linear Brief 9 - "Universal Balancing Techniques", Aug 1969 by Robert C. Dobkin

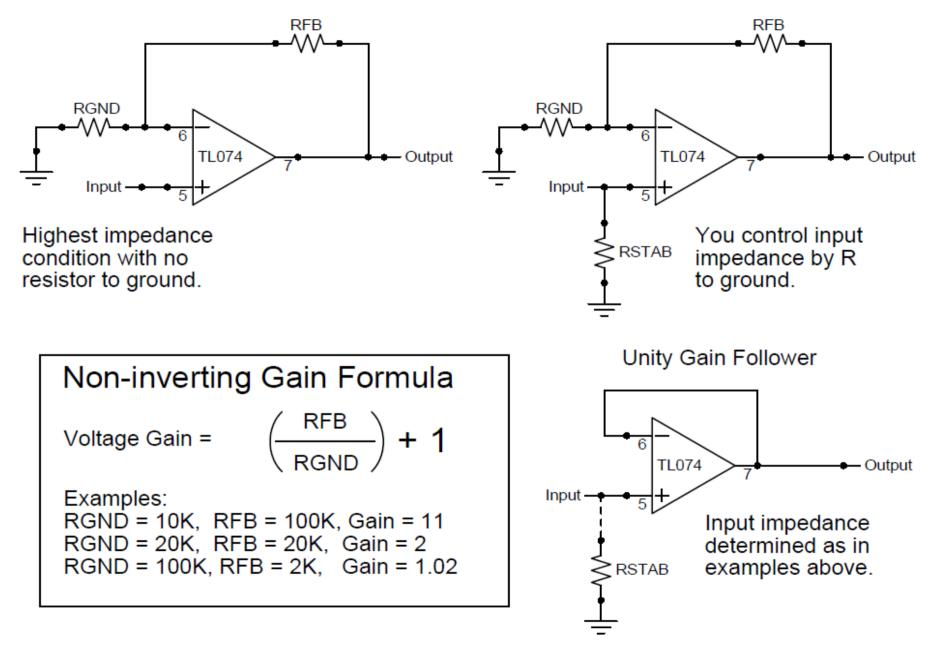




The gain supplied by the op amp's inverting feedback configuration will multiply the bias voltage applied to the non-inverting input so for high gain scenarios make RDIV1 high in relation to RDIV2.

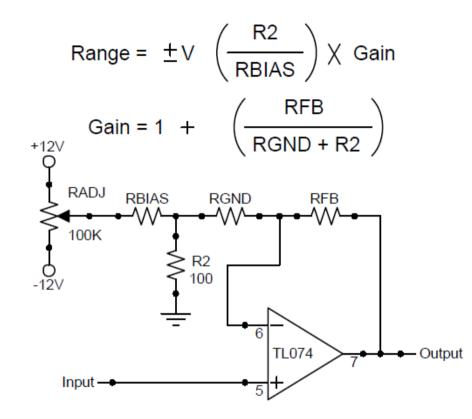
RBIAS should be selected based on the range of adjustment needed. Higher values of RBIAS will result in a smaller range of adjustment and vice versa.

Non-Inverting Gain



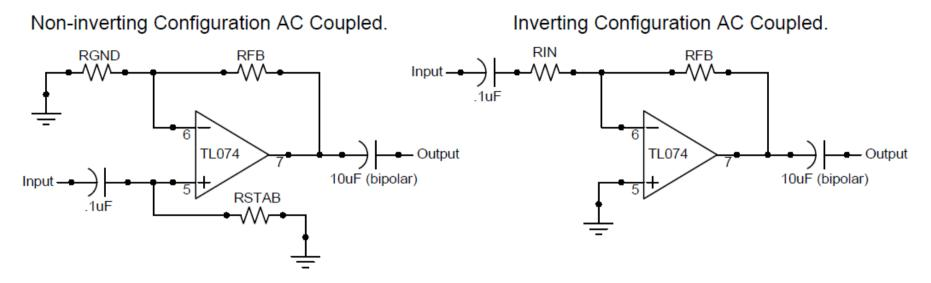
Offset Adjust or Biasing a Non-inverting Op Amp

For more information see: National Semiconductor LINEAR APPLICATIONS HANDBOOK Linear Brief 9 - "Universal Balancing Techniques", Aug 1969 by Robert C. Dobkin

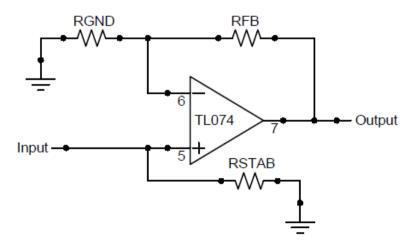


RBIAS should be selected based on the range of adjustment needed. Higher values of RBIAS will result in a smaller range of adjustment and vice versa. Again note that the offset voltage appears at the output multiplied by the op amp's gain.

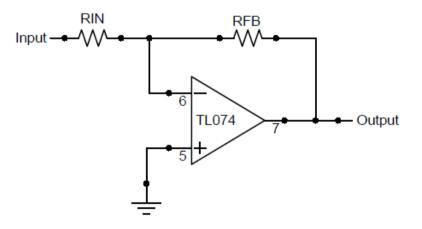
Input/Output Coupling AC vs. DC



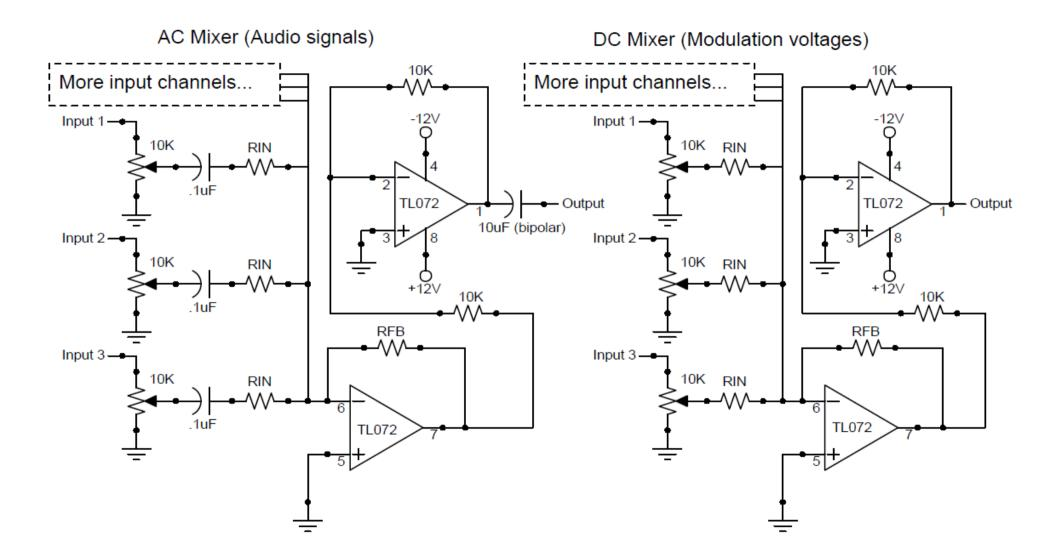
Non-inverting Configuration DC Coupled.



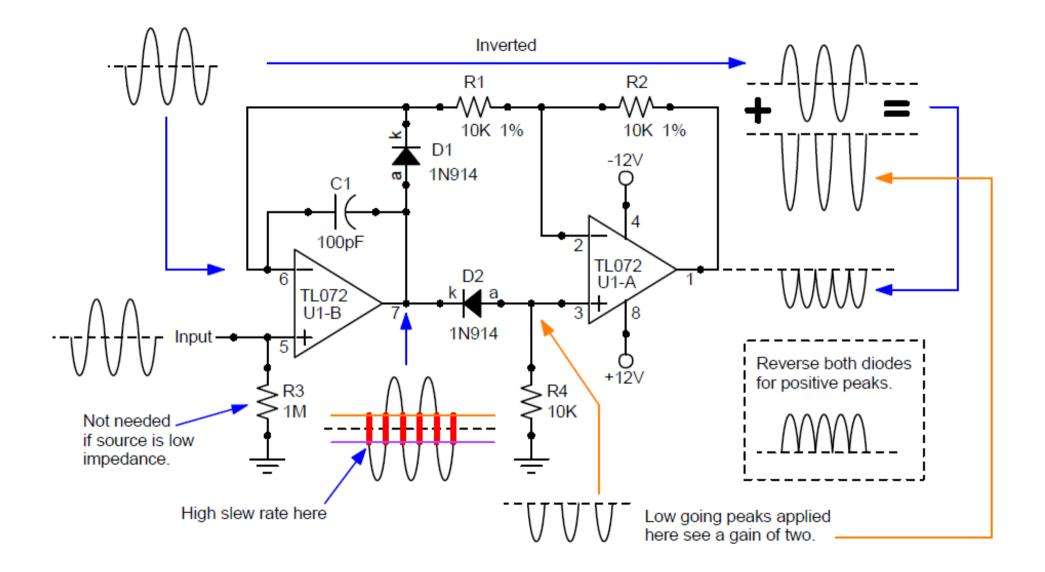
Inverting Configuration DC Coupled.



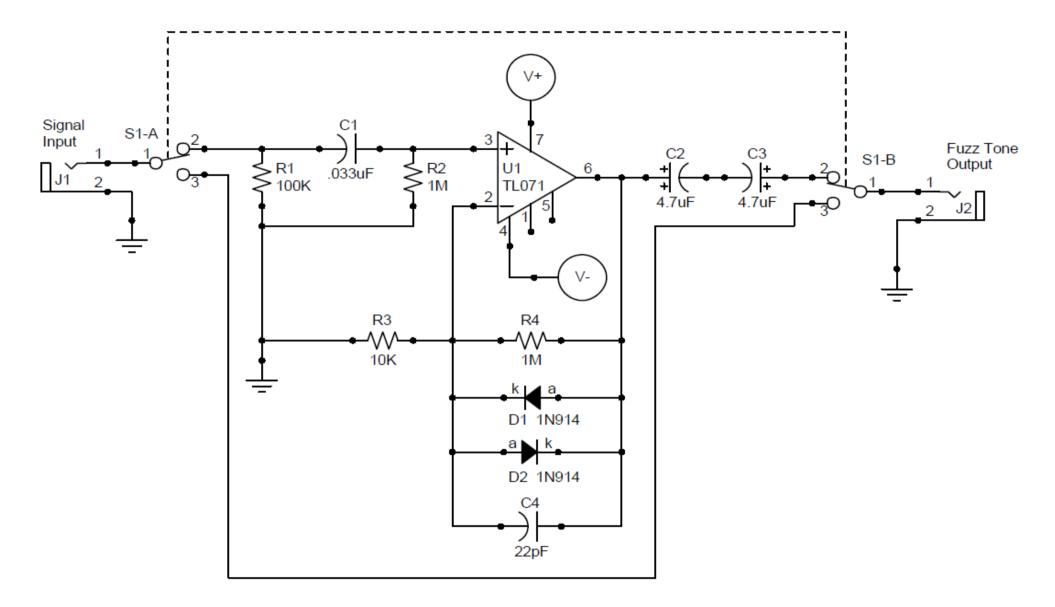
AC Mixer vs. DC Mixer



Active - Precision Full Wave Rectifier

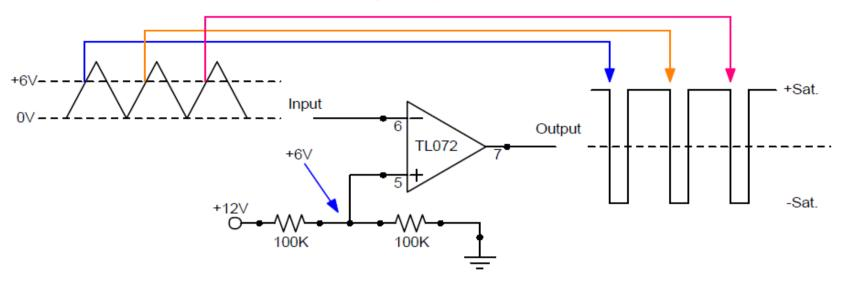


Fuzz Tone

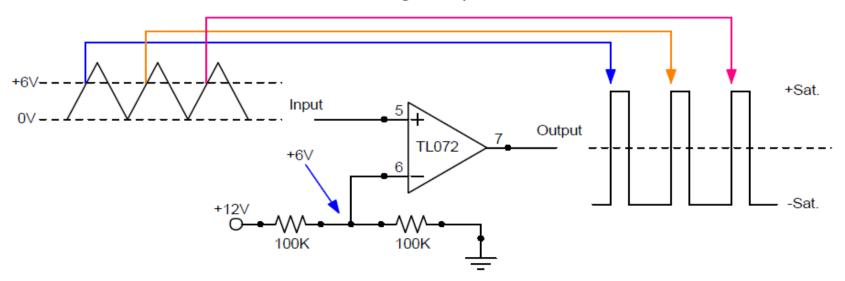


Comparators

Inverting Comparator



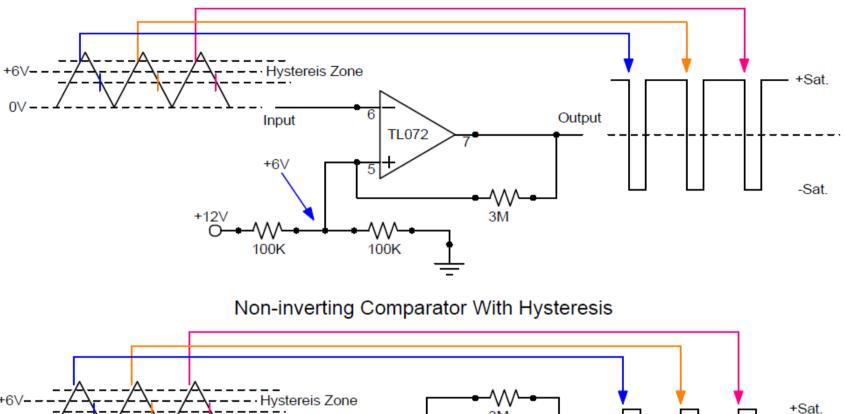
Non-inverting Comparator

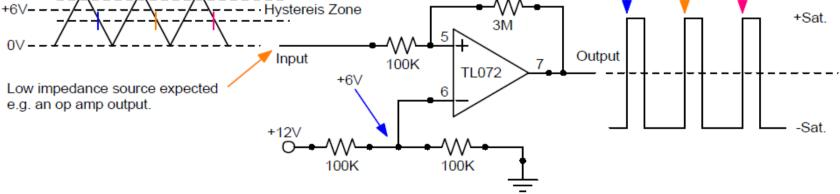


Using TL07X Op Amps in Analog Synthesizers Presented by Ray Wilson of MFOS - Thursday, November 14th 2013 http://www.musicfromouterspace.com

Comparator Hysteresis

Inverting Comparator With Hysteresis

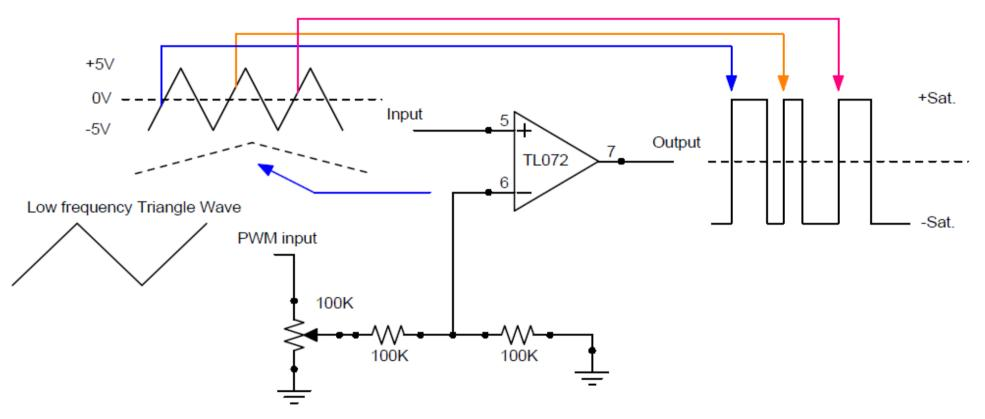




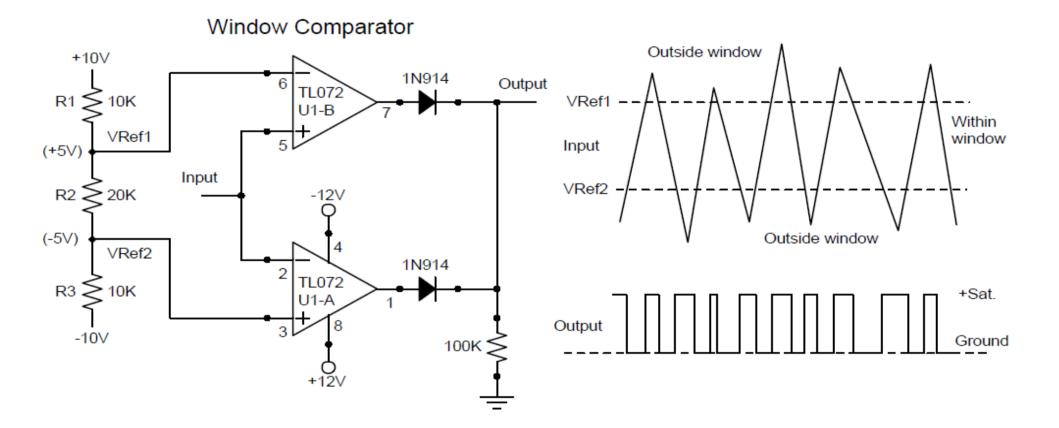
Using TL07X Op Amps in Analog Synthesizers Presented by Ray Wilson of MFOS - Thursday, November 14th 2013 http://www.musicfromouterspace.com

Pulse Width Modulation

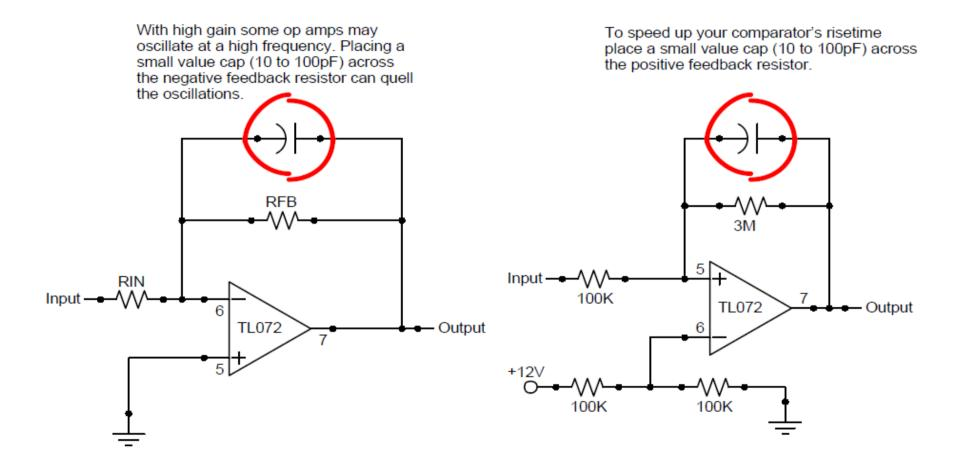
Pulse Width Modulation



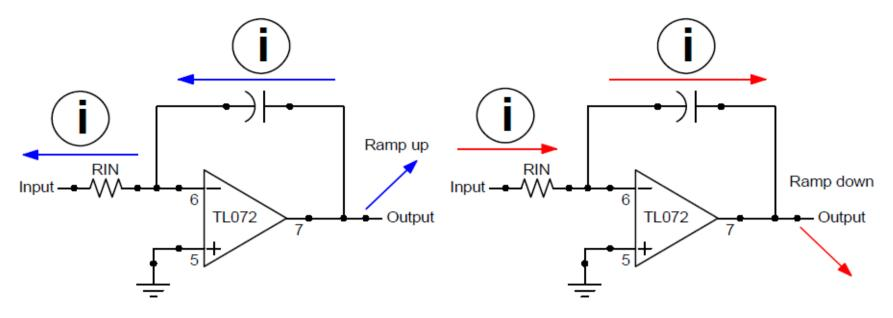
Window Comparator

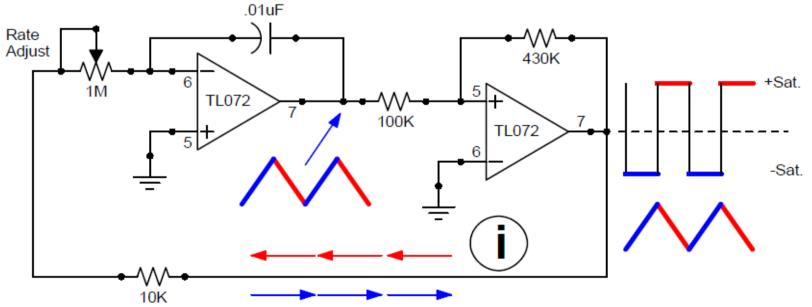


Capacitors to the Rescue



Integrators



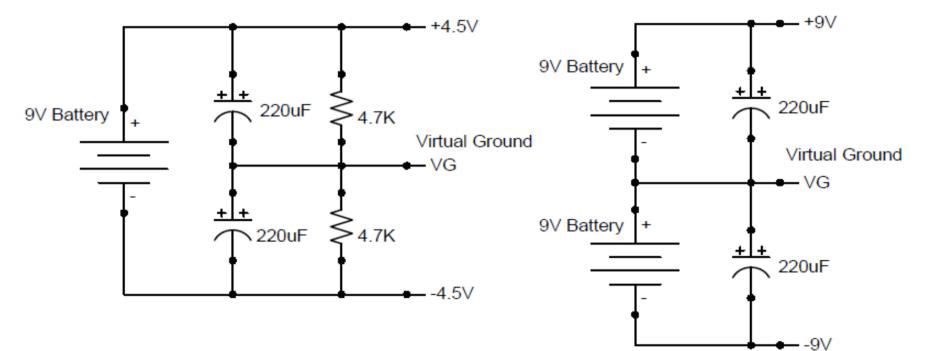


Using TL07X Op Amps in Analog Synthesizers Presented by Ray Wilson of MFOS - Thursday, November 14th 2013 http://www.musicfromouterspace.com

Battery Power

One nine volt battery can be used as a "split" +/-4.5V and virtual ground supply. Low current applications only.

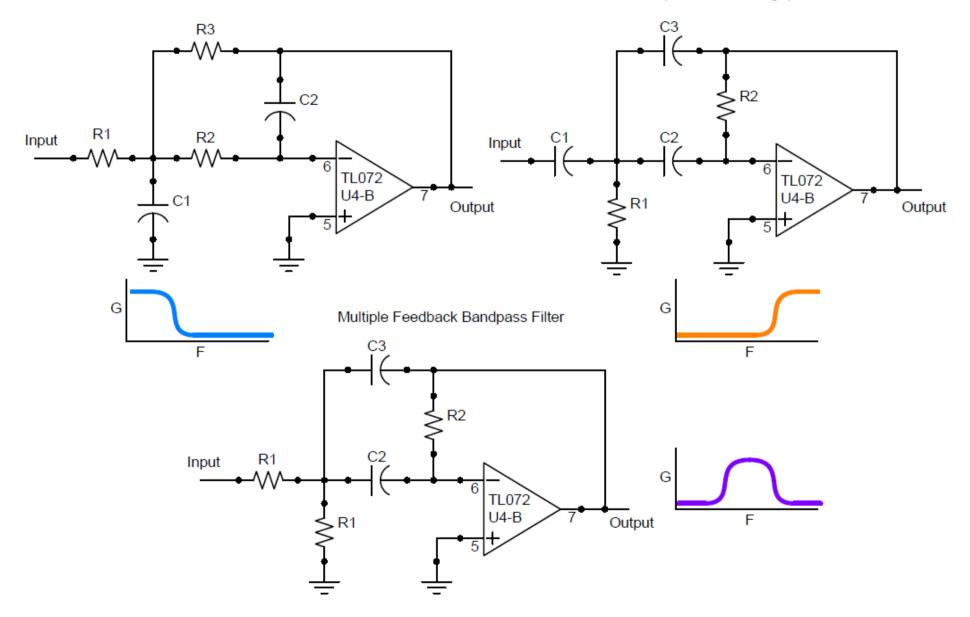
Two nine volt batteries can be used as a "split" +/-9V supply with a much lower impedance virtual ground. Low to medium current applications only.



Active Lowpass, Highpass, and Bandpass Filters

Multiple Feedback Lowpass Filter

Multiple Feedback Highpass Filter



Using TL07X Op Amps in Analog Synthesizers Presented by Ray Wilson of MFOS - Thursday, November 14th 2013 http://www.musicfromouterspace.com

Online Filter Calculators You Should Know About

OKAWA Electric Design - Filter Design and Analysis http://sim.okawa-denshi.jp/en/Fkeisan.htm

Texas Instruments FilterPro http://www.ti.com/tool/filterpro

Texas Instruments WEBENCH Filter Designer http://www.ti.com/lsds/ti/analog/webench/webench-filters.page